# MOEN®

There is more than one version of this model. Page down to identify the version you have.

#### DESCRIPTION

- Duralock<sup>™</sup> quick connect installation
- · Metal construction with various finishes identified by suffix
- · 1/2" IPS connections
- · Includes spring-loaded pushdown waste assembly

#### **OPERATION**

- · Lever style handles
- · Hot side counterclockwise to open (clockwise to close)
- · Cold side clockwise to open (counterclockwise to close)

#### FLOW

- Water usage is limited to these maximum flow rates as indicated by the corresponding product markings
- · 1.2 gpm max (4.5L/min) at 60 psi

#### **CARTRIDGE**

- · 1234 cartridge
- · Nonmetallic and stainless steel material

#### **STANDARDS**

- Third party certified to WaterSense,® ASME A112.18.1/CSA B125.1, and all applicable requirements referenced therein
- · Certified to NSF 61/9 & 372
- Products marked with 1.2 gpm are compliant with California water efficiency regulations
- Complies with California Proposition 65 and with the Federal Safe Drinking Water Act
- · ADA for lever handle

#### WARRANTY

- Lifetime limited warranty against leaks, drips and finish defects to the original homeowner
- 10 year limited warranty when used in a multifamily installation
- 5 year limited warranty when used in a commercial installation
- · Visit www.moen.com/support for complete details and limitations



**SPECIFICATIONS** 

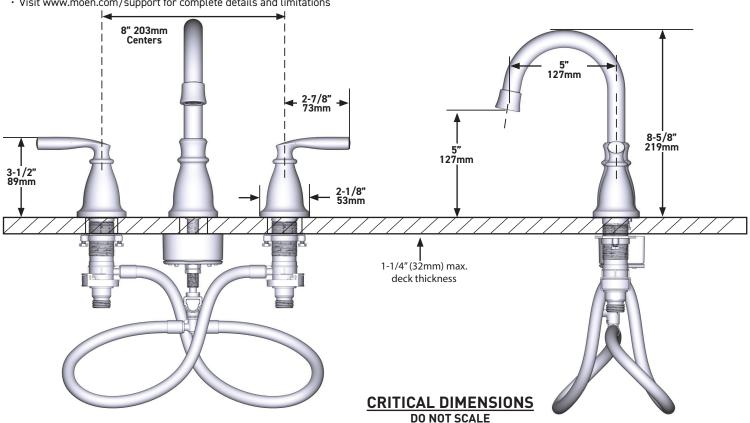
Hilliard®

Two-Handle Widespread Lavatory Faucet

MODELS: 84539 Series

NOTE: SPOUT INSTALLS THROUGH 1-1/8" MIN. DIA. HOLE. VALVES INSTALL THROUGH 1-1/4" MIN. DIA. HOLE. For Deck Thickness 1-3/8" to 3", use service kit number 175709.





## **MOEN**<sup>®</sup>

#### **DESCRIPTION**

- Duralock™ quick connect installation
- · Metal construction with various finishes identified by suffix
- 1/2" IPS connections
- · Includes spring-loaded pushdown waste assembly

#### **OPERATION**

- · Lever style handles
- Hot side counterclockwise to open (clockwise to close)
- Cold side clockwise to open (counter-clockwise to close)

#### **FLOW**

 Water usage is limited to these maximum flow rates as indicated by the corresponding product markings
 1.2 gpm max (4.5L/min) at 60 psi

#### **CARTRIDGE**

- 1234 cartridge design
- · Nonmetallic and stainless steel material


#### **STANDARDS**

- Third party certified to WaterSense®, ASME A112.18.1/CSA B125.1 and all applicable requirements referenced therein
- Certified to NSF 61/9 & 372
- Products marked with 1.2 gpm are compliant with California water efficiency regulations
- Complies with California Proposition 65 and with the Federal Safe Drinking
- ADA 🖒 for lever handles

#### WARRANTY

- Lifetime limited warranty against leaks, drips and finish defects to the original homeowner
- 10 year limited warranty when used in a multifamily installation
- 5 year limited warranty when used in a commercial installation Visit www.moen.com/support for complete details and limitations

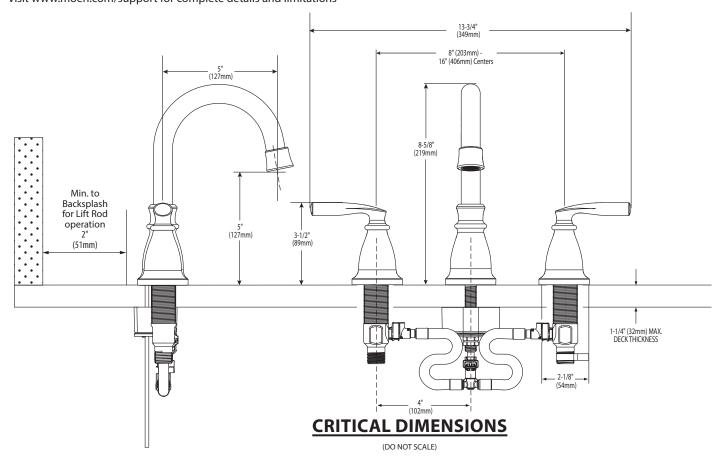
### **Specifications**



HILLIARD®
Two-Handle Widespread
Lavatory Faucet

Models: 84539 series

NOTE: SPOUT INSTALLS THROUGH 1-1/8" MIN. DIA. HOLE. VALVES INSTALL THROUGH 1-1/8" MIN. DIA. HOLE. FOR DECK THICKNESS 1-3/8" TO 3", USE SERVICE KIT NUMBER 115001. VALVES INSTALL THROUGH 1-1/4" DIA. HOLE.



FOR MORE INFORMATION CALL: 1-800-BUY-MOEN